Proudly manufacturing in the U.S.A. for 70 years.

CATALOG # HEX-SC-01 Rev. C





APM HEXSEAL was founded in 1947 with the mission to develop and manufacture environmental sealing solutions to protect and prolong the life of electromechanical switches and circuit breakers in hostile environmental conditions around the globe. This focused effort resulted in the development of an extensive line of standard silicone sealing boots that are compatible with the vast majority of switches, breakers, encoders, potentiometers and rotary devices used throughout the world today.



Complimentary sealing products were soon developed and patented, including a complete line of reusable, self-sealing fasteners, and silicone colorizing incandescent lamp filters that transmit colors for instrument panels and lighted pushbutton switches.

Drawing upon our experience with precision



transfer and compression molding using a wide range of elastomers, rubber-to-metal bonding and coating treatments, APM Hexseal's Custom Design Department offers an efficient method to develop your custom sealing needs,

from concept all the way to production.

Sealing Boots & Bushings

- Switch and Potentiometer Boots
- Circuit Breaker Boots
- Specialty Bushing Seals
- Custom Elastomeric Sealing Solutions

Self-Sealing Hardware

- SEELSKREW[®] Self-Sealing Screws
- SEELBOLT[®] Self-Sealing Bolts
- SEELNUT[®] Molded Self-Sealing Nuts
- SEELOC[®] Molded Sealing Washers





"APM Hexseal has a solution looking for your problem."



ISO 9001:2015 Registered



APM Hexseal Boots for Toggle, Pushbutton & Rotary Switches

Any unsealed electrical devices mounted to a control panel or piece of electrical equipment can fall victim to the impacts of hostile environmental factors if not properly protected. In this context, "environmental" is a very broad term, encompassing any number of possible factors, including weather conditions like rain, snow or prolonged wind and sun exposure, pressure changes from submersion in fluids or changes in altitude, contaminants such as water, ice, salt, air, dust, dirt, grease, chemicals, and even spilled beverages.

APM Hexseal's Sealing Boots are designed to protect the vulnerable areas of a device, and create a seal against the mounting panel, providing strong protection for the device itself, and for the overall function of the system.

MATERIAL SPECIFICATIONS
For APM Hexseal [®] Standard Threaded Toggle, Pushbutton & Rotary Boots
Elastomer: Silicone + conforms to A-A-59588, Class 3A, GR50, Gray ‡
Mounting Nut: Brass, Nickel Plated
Temperature Range: -103° F to +400° F (-75° C to +204° C)
Resistant to: Splash, salt spray, sunlight, ozone, weather, fungus, dust, and most acids

spray, sunlight, ozone, weather, fungus, and lubricating oils.


Shelf Life: Excess of 25 years.

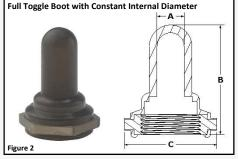
Enclosure Protection: IEC IP66 / IP68 •

Alternative elastomers options are available by request. (See table on page 7 for options.)
 Additional durometer and color options available. Please contact us for details.

• A dual IP code rating indicates that both ratings apply.

APM Hexseal's UL and ULC Recognized Components conform to UL Standard 50. Contact us for a complete list of our Recognized Components and ratings.





Half Toggle Boot with Exposed Actuator

Figure 3

RòHS

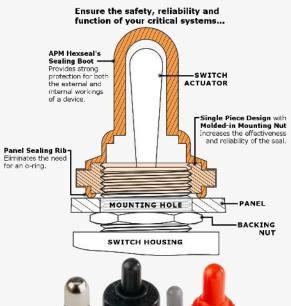
Open Toggle Boot for lever lock switches (not shown). Contact us for images and information.

This catalog is a **partial** representation of APM Hexseal's many product lines. Please contact us directly for additional product options, as well as to request a Quote or place an Order.



See Figure 1

(800) 498-9034



Full Toggle Boots with Secondary Inner Seal

			Maximum							
APM Hexseal Part #	,	Thread Size	Bat Height (Above Bushing)			Heig	ht (B)	Hex Siz Diame	101	System of Measurement
				in	mm	in	mm	in	mm	
C1131/27	-	15/32-32 UNS-2B	0.710"	0.219	5.56	0.937	23.80	0.625	15.88	Imperial
N1030	M5423/01-01	15/32-32 UNS-2B	0.660"	0.219	5.56	0.844	21.44	0.625	15.88	Imperial
N5030	M5423/04-01	1/4-40 UNS-2B	0.310"	0.104	2.64	0.422	10.72	0.375	9.53	Imperial

Full Toggle Boots with Constant Internal Diameter

Full Toggle	Boots with	Constant Int	ernal Diar	neter						See Figure 2			
			Maximum			DIMEN	ISIONS						
APM Hexseal Part #	Military Part #	Thread Size	Bat Height		Internal Diameter (A)		ht (B)		e /Outer ter (C)	System of Measurement			
. u.e.			(Above Bushing)	in	mm	in	mm	in	mm	incusu cincil			
1131/26	-	15/32-32 UNS-2B	0.900"	0.212	5.38	1.093	27.76	0.625	15.88	Imperial			
50154	-	15/32-32 UNS-2B	0.925"	0.300	7.62	1.110	28.19	0.625	15.88	Imperial			
C1131/28 - 15/32-32 UNS-2B 0.710" 0.219 5.56 0.937 23.80 0.625 15.88 Imperial													
IN1030	-	15/32-32 UNS-2B	0.660"	0.219	5.56	0.844	21.44	0.625	15.88	Imperial			
IQ1030 🔺	-	15/32-32 UNS-2B	0.735"	0.250	6.35	0.975	24.77	0.875	22.22	Imperial			
N5030L	M5423/05-01	1/4-40 UNS-2B	0.370"	0.062	1.57	0.500	12.70	0.375	9.53	Imperial			
N5030S	-	1/4-40 UNS-2B	0.500"	0.062	1.57	0.594	15.08	0.375	9.53	Imperial			
1131/26 M12x.75	-	M12 x 0.75 6H	22.86mm	0.225	5.72	1.093	27.76	0.625	15.88	Metric			
1131/26 M12x1	-	M12 x 1 6H	22.86mm	0.225	5.72	1.093	27.76	0.625	15.88	Metric			
1131/31 M12	-	M12 x 1 6H	16.97mm	0.256	6.50	0.844	21.44	0.625	15.88	Metric			
1131/40	-	M12 x 1 6H	16.97mm	0.234	5.95	0.859	21.83	0.625	15.88	Metric			
C1131/41	-	M12 x 0.75 6H	16.08mm	0.210	5.30	0.850	21.60	0.625	15.88	Metric			
IN1030 RFI •	M5423/01-02	15/32-32 UNS-2B	0.660"	0.219	5.56	0.844	21.44	0.625	15.88	Imperial			
IQ Toggle Boots "Ins		e-installed switches (no	t shown). Insert is	aluminum v	vith a brass v	vasher. Cont	act us for im	ages and info	-				

Toggle Boots' install Quickly over pre-installed switches (not shown). Insert is alum
 Toggle Boot with EMI/RFI Shielding (not shown). Contact us for images and information

Half & Open Toggle Boots with Exposed Actuator

					DIMEN	SIONS			Toggle Bat	Diameter		
APM Hexseal Part #	Military Part #	Thread Size	Thr Diame		Heig	nt (B)	Flat/He	Size (C)	(Min	System of Measurement		
. a. e. a	. area		in	mm	in	mm	in	mm	in	mm	incusure incine	
1132/60 ★	-	15/32-32 UNS-2B	0.160	4.06	0.310	7.87	0.625	15.88	0.170-0.200	4.32-5.08	Imperial	
C1132/20	-	15/32-32 UNS-2B	0.109	2.77	0.437	11.10	0.625	15.88	0.115-0.240	2.92-6.10	Imperial	
C1132/26 ◊	-	15/32-32 UNS-2B	0.210	5.33	0.848	21.54	0.625	15.88	0.270-0.285	6.86-7.24	Imperial	
N1030B	M5423-02-01	15/32-32 UNS-2B	0.109	2.77	0.437	11.10	0.625	15.88	0.115-0.240	2.92-6.10	Imperial	
N5032B	M5423/11-01	1/4-40 UNS-2B	0.047	1.19	0.250	6.35	0.375	9.53	0.062-0.188	1.57-4.78	Imperial	
1132/17 M5x0.5	-	M5 x 0.5 6H	0.043	1.10	0.225	5.70	0.315	8.00	0.062-0.188	1.57-4.78	Metric	
1132/33 M12x1	-	M12 x 1 6H	0.093	2.36	0.437	11.10	0.625	15.88	0.115-0.240	2.92-6.10	Metric	
1132/60 M12 ★	-	M12 x 1 6H	0.160	4.06	0.310	7.87	0.625	15.88	0.170-0.200	4.32-5.08	Metric	



ς

www.apmhexseal.com

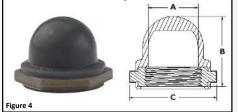
CATALOG # HEX-SC-01 Rev. C

See Figure 4

See Figure 6



Pushbutton Boot with Hex-shaped Insert



Pushbutton Boot with Round Insert





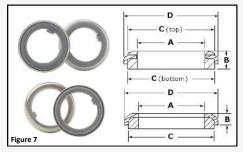
Figure 6

REACH

RòHS

APM Hexseal Bushing Seals For Switch Panel Cut-Outs

Bushing Seals pack all the sealing power of a boot, but focus on the mounting hole as opposed to the switch itself. Installed before a switch locking nut, the bushing seal fits snugly against the mounting panel, sealing the mounting hole from any possible intrusion. Bushing Seals are small, inconspicuous and perfect for already sealed toggle, push button and rotary switches.



DFARS Compliant

ς

			Maximur	n Plunger							
APM Hexseal Part #	Military Part #	Thread Size		i ght Bushing)	Inte Diame		Heig	ht (B)	Hex Siz Diame	e /Outer eter (C)	System of Measurement
			in	mm	in	mm	in	mm	in	mm	
1231/8	-	3/8-27 UNS-2B	0.397	10.08	0.300	7.62	0.653	16.59	0.500	12.70	Imperial
1231/35	-	3/8-32 UNEF-2B	0.418	10.62	0.300	7.62	0.670	17.20	0.500	12.70	Imperial
1231/51	-	3/8-27 UNS-2B	0.665	16.88	0.313	7.95	0.875	22.23	0.500	12.70	Imperial
1238/1 SS 🔺	-	15/32-32 UNS-2B	0.306	7.77	0.422	10.72	1.008	25.60	0.750	19.05	Imperial
N3030	M5423/07-01	15/32-32 UNS-2B	0.281	7.14	0.422	10.72	0.547	13.89	0.625	15.88	Imperial
N3030 RFI ★	M5423/07-06	15/32-32 UNS-2B	0.281	7.14	0.422	10.72	0.547	13.89	0.625	15.88	Imperial
N3040	M5423/07-04	5/8-24 UNEF-2B	0.281	7.14	0.515	13.08	0.609	15.47	0.750	19.05	Imperial
N5040	M5423/10-03	1/4-40 UNS-2B	0.141	3.58	0.188	4.78	0.313	7.95	0.375	9.53	Imperial
N5040G	M5423/10-01	1/4-32 UNEF-2B	0.203	5.16	0.188	4.78	0.313	7.95	0.375	9.53	Imperial
N5040R	M5423/10-02	1/4-40 UNS-2B	0.203	5.16	0.188	4.78	0.313	7.95	0.375	9.53	Imperial
N5045	-	8-40 UNS-2B	0.188	4.78	0.120	3.05	0.297	7.54	0.250	6.35	Imperial
NC3030	M5423/07-02	15/32-32 UNS-2B	0.438	11.13	0.422	10.72	0.719	18.26	0.625	15.88	Imperial
NC3030 7/16-28	-	7/16-28 UNEF-2B	0.438	11.13	0.422	10.72	0.719	18.26	0.625	15.88	Imperial
NH3030	M5423/07-03	1/2-32 UN-2B	0.281	7.14	0.422	10.72	0.547	13.89	0.625	15.88	Imperial
NC3030FL +	-	15/32-32 UNS-2B	0.520	13.21	0.344	8.74	0.797	20.24	0.625	15.88	Imperial
NC3030H M12x1	-	M12 x 1 6H	0.469	11.90	0.422	10.72	0.734	18.64	0.625	15.88	Metric

Armored Pushbutton Boot (not shown). Contact us for images and information Pushbutton Boot with EMI/RFI Shielding (not shown). Contact us for images and information
 Flat Top Pushbutton Boot (not shown). Contact us for images and information.

Pushbutton Boots with Round Insert (Aluminum)

Pushbuttor	ushbutton Boots with Round Insert (Aluminum)														
			Maximur	n Plunger			DIMEN	ISIONS							
APM Hexseal Part #	Military Part #	Thread Size	Thread Size (Above Bushing)		Internal Diameter (A) Height (B			ht (B)	Hex Size Diame	System of Measurement					
			in	mm	in	mm	in	mm	in	mm					
C1221/22	-	3/8-24 UNF-2B	0.330	8.40	0.320	8.13	0.609	15.47	0.640	16.26	Imperial				
C1221/24 ◊	-	3/8-27 UNS-2B	0.419	10.64	0.300	7.62	0.609	15.47	0.640	16.26	Imperial				
C1221/25	-	3/8-27 UNS-2B	0.419	10.64	0.300	7.62	0.609	15.47	0.640	16.26	Imperial				
C1221/21 M10	-	M10 x 1 6H	0.330	8.40	0.320	8.13	0.609	15.47	0.640	16.26	Metric				
C1221/27	-	M11 x 1 6H	0.267	6.78	0.320	8.13	0.609	15.47	0.720	18.29	Metric				

Ø Boot is made from APM Hexseal's clear RUBRGLAS[®].

Rotary Boots

					DIMEN	ISIONS			
APM Hexseal Part #	Military Part #	Thread Size	Shaft S	ize (A)	Height (B)		Hex S	ize (C)	System of Measurement
			in	mm	in	mm	in	mm	incusurement
N9030x1/4	M5423/09-02	3/8-32 UNEF-2B	0.250	6.35	0.219	5.56	0.500	12.70	Imperial
N9040x1/8	M5423/09-03	1/4-32 UNEF-2B	0.125	3.18	0.219	5.56	0.375	9.53	Imperial
N9042x1/8	-	1/4-28 UNF-2B	0.125	3.18	0.219	5.56	0.375	9.53	Imperial
N9060x1/4	M5423/09-04	15/32-32 UNS-2B	0.250	6.35	0.219	5.56	0.625	15.88	Imperial
1332/39	-	M7x.75 6H	0.196	5.00	0.200	5.50	0.500	12.70	Metric
1332/45	-	M10x1 6H	0.236	6.00	0.236	5.90	0.500	12.70	Metric
1332/46	-	M10x.75 6H	0.236	6.00	0.236	5.90	0.500	12.70	Metric
C1332/41		M9x.75 6H	0.250	6.35	0.219	5.56	0.500	12.70	Metric

MATERIAL SPECIFICATIONS For APM Hexseal® Standard Bushing Seals

Elastomer: Silicone conforms to A-A-59588, Class 3A, GR50 +, Gray ‡

Mounting Nut: 18/8 Stainless Steel

Temperature Range: -103° F to +400° F (-75° C to +204° C)

Resistant to: Splash, salt spray, sunlight, ozone, weather, fungus, dust, and most acids and lubricating oils.

Shelf Life: Excess of 25 years.

Enclosure Protection: IEC IP66 / IP68 •

Durometer options available. Please contact us for details.
 Additional colors available. Please contact us for details.

A dual IP code rating indicates that both ratings apply.

APM Hexseal's UL and ULC Recognized Components conform to UL Standard 50. Contact us for a complete list of our Recognized Components and ratings.

Bushing Se	ishing Seals														
APM Hexseal	Military				DIMEN	ISIONS									
Part #	Part #	Bushing	Size (A)	Heig	ht (B)	Seal Diar	neter (C)	Outer Dia	meter (D)	Seal Style					
Falt#	Fart#	in	mm	in	mm	in	mm	in	mm						
60064	M5423/17-01	0.469	11.91	0.120	3.03	Top: 0.610 Bottom: 0.610	Top: 15.49 Bottom: 15.49	0.662	16.81	Double-Side Seal					
60065	-	0.375	9.53	0.120	3.03	Top: 0.500 Bottom: 0.522	Top: 12.70 Bottom: 13.26	0.572	14.53	Double-Side Seal					
60225	M5423/16-01	0.469	11.91	0.120	3.03	0.610	15.49	0.662	16.81	Single-Side Seal					

This catalog is a partial representation of APM Hexseal's many product lines. Please contact us directly for additional product options, as well as to request a Quote or place an Order.



(800) 498-9034 www.apmhexseal.com

3

APM Hexseal Boots for Circuit Breakers & Rocker Switches

Circuit breakers perform a very valuable role in all sorts of control systems, protecting equipment from short circuits and electrical overloads. APM Hexseal's leveractuated circuit breaker boots are designed to protect these critical devices, extending breaker life-spans and in turn helping to ensure long-term security of the system as a whole. Molded from APM Hexseal's transparent silicone RUBRGLAS®, which is specially formulated to maintain clarity and prevent yellowing over time, these boots allow for easy device operation and status recognition while maintaining APM Hexseal's exceptional environmental protection from weather exposure, wash downs, salt water, lubricants, solvents, dust, dirt, grease and any number of other environmental elements that could potentially threaten electrical components. Our two distinct boot styles are Back-of-Panel, secured behind the breaker mounting panel, and Front-of-Panel, mounted to the outside of a panel using a sturdy metal frame. Both styles are secured using APM Hexseal's self-sealing Seelskrews.

Much like our Circuit Breaker Boots, APM Hexseal's Rocker Boots are often molded from transparent silicone RUBRGLAS® which makes for easy viewing of the switch position. The majority of our Rocker Boots do not include an insert or frame, and are designed to install on the switch prior to the switch installation.

MATERIAL SPECIFICATIONS

For APM Hexseal® Standard Rocker and Lever-Actuated Circuit Breaker Boots

Elastomer: APM HEXSEAL RUBRGLAS® (transparent Silicone) conforms to A-A-59588, Class 3A, GR50 + Frame (Front-of-Panel Mounted Only): Low Carbon Steel ‡ with Zinc-Chromate Plating • Temperature Range: -103° F to +400° F (-75° C to +204° C)

Resistant to: Splash, salt spray, sunlight, ozone, weather, fungus, dust, and most acids and lubricating oils.

Shelf Life: Excess of 25 years.

Enclosure Protection: Rocker Boots— IEC IP55; Front-of-Panel Mounted— IEC IP66 / IP68 0; Back-of-Panel Mounted— IEC IP66 / IP68 ◊

⁺ Durometer options available. Please contact us for details.

‡ Frames are also available in Stainless Steel for extremely aggressive environments.

Contact us for details on our standard 3-step frame finish.

A dual IP code rating indicates that both ratings apply.

APM Hexseal's UL and ULC Recognized Components conform to UL Standard 50. Contact us for a complete list of our Recognized Components and ratings.

APM Hexsea

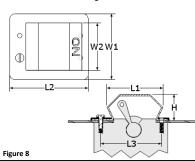
Part #

1113/40

1113/42

1113/43

Front-of-Panel Mounting



Circuit Breaker Boots, Front-of-Panel Mounting

Circuit Breaker Boots, Back-of-Panel Mounting

Poles

1-Pole

2-Pole

Marks

Height (H)

Military

Part #

-

Metric Seelskrews are also available by request

							Standard												
APM Hexseal Part #	Military Part #	Poles	Marks	Heigh	nt (H)	Length	1 (L1)	Length	1 2 (L2)	Length	3 (L3)	Width	1 (W1)	Width	2 (W2)	Seelskrews®			
Falt#	Fait#			in	mm	in	mm	in	mm	in	mm	in	mm	in	mm	Included +			
HE1015	M5423/14-05	1-Pole	ON	0.875	22.22	1.875	47.63	2.625	66.66	2.062	52.37	1.375	34.93	0.875	22.22	S6-32x3/8" 2701 2 Count			
HE1020	M5423/14-06	2-Pole	ON	0.875	22.22	1.875	47.63	2.656	67.46	2.062	52.37	2.219	56.36	1.594	40.49	S6-32x3/8" 2701 4 Count			
HE1045	-	1-Pole	-	0.450	11.43	1.300	33.02	1.900	48.26	1.660	42.16	0.800	20.32	1.200	30.48	S6-32x3/8" 2701 2 Count			
HE1050	M5423/14-07	3-Pole	ON	0.875	22.22	1.875	47.63	2.656	67.46	2.062	52.37	2.969	75.41	2.344	59.54	S6-32x3/8" 2701 6 Count			
HE1070	M5423/14-03	3-Pole	ON	0.922	23.42	2.000	50.80	3.719	94.46	2.750	69.85	3.656	92.86	3.156	80.16	S6-32x3/8" 2701 6 Count			
Metric Seelskrew	s are also available b	y request.						tetric Seelskrews are also available by request.											

DIMENSIONS

DIMENSIONS

in mm in mm in mm in mm in mm

ON/OFF 0.813 20.65 1.188 30.18 2.000 50.80 1.660 42.16 0.750 19.50 0.656 16.66

ON/OFF 0.813 20.65 1.188 30.18 2.000 50.80 1.660 42.16 1.500 38.10 1.406 35.71

3-Pole ON/OFF 0.813 20.65 1.188 30.18 2.000 50.80 1.660 42.16 2.250 57.15 2.156 54.76

Length 1 (L1) Length 2 (L2) Length 3 (L3) Width 1 (W1) Width 2 (W2)

Back-of-Panel Mounting

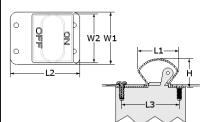
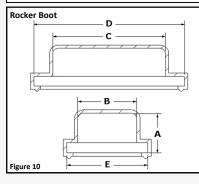


Figure 9

FACH



Rocker Boo	ots											See Figure 10
APM Hexseal	Military	Height (A) Width 1 (B) Length 1 (C) Length 2 (D) Width 2									12 (E)	Compatible Switches
Part #	Part #	in	mm	in	mm	in	mm	in	mm	in	 	(Partial List)
1113/62	-	0.297	7.54	0.797	20.24	0.687	17.45	1.093	27.76	0.968	24.61	Eaton/Arrow Hart 2600 Series
1113/66	-	0.228	5.79	0.348	8.84	0.531	13.49	0.750	19.05	0.531	13.49	Carling 611/621-Series
1113/70	-	0.297	7.54	0.437	11.10	0.875	22.23	1.218	30.94	0.640	16.27	Carling RSC-Series
1113/71	-	0.413	10.49	0.687	17.45	1.046	26.57	1.327	33.71	0.703	17.86	Carling M Series Sensata/Airpax R11 Eaton/Heinemann LC-1

This catalog is a partial representation of APM Hexseal's many product lines. Please contact us directly for additional product options, as well as to request a Quote or place an Order.



See Figure 8

See Figure 9

Standard

Seelskrews®

Included +

S6-32x5/16" 2701

2 Count

S6-32x5/16" 2701

4 Count S6-32x5/16" 2701

6 Count

. . .

(800) 498-9034 www.apmhexseal.com

DFARS RòHS Compliant

APM Hexseal's High-Pressure Self-Sealing Fasteners

APM Hexseal holds the notable distinction of having designed and patented the very first self-sealing fasteners, which became our trademarked Seelskrews® and Seelbolts®. In addition to fastening, our self-sealing screws and bolts offer a reliable and reusable seal, preventing (or containing!) contamination from dust, air, water, lubricants and other liquid or gaseous substances. They are also vibration resistant, making them a great choice for applications that encounter day-to-day jarring, or repetitive movement. Should you need a more serious level of vibration resistance, our screws and bolts are available with locking features such as self-locking pellets, strips and patches. Some additional customizations include specialty threadforming variations, tamper-resistant drives, thread captivation, as well as paint and finish options. Contact us for additional thread size and o-ring elastomer options.

MATERIAL SPECIFICATIONS For APM Hexseal[®] Standard Seelskrews[®] & Seelbolts[®]

Screw/Bolt Material: 18/8 Stainless Steel, passivated (other materials available) Thread Class: Imperial— Class 2A ★; Metric— Class 6g O-Ring Elastomer: Silicone conforms to A-A-59588, Class 2, GR60 or GR70, Red ◆

Temperature Range: -80° F to +425° F (-62° C to +219° C)

Pressure Range: Up to 20,000 psig internal and external (subject to clearance hole dimensions).

Resistant to: Splash, salt spray, sunlight, ozone, weather, fungus, dust, and most acids and lubricating oils.

Shelf Life: Excess of 25 years.

See Figure 11

Enclosure Protection: IEC IP66 / IP68 ★

- Standard for stock screws and bolts.
 Alternative o-ring elastomers are available by request. (See table on page 7 for options.)
- ★ A dual IP code rating indicates that both ratings apply.

APM Hexseal's UL and ULC Recognized Components conform to UL Standard 50. Contact us for a complete list of our Recognized Components and ratings.

SEELSKREWS®

	STANDARD FLAT HEAD † with CROSS RECESS DRIVE (PHILLIPS) – Type Code SFR														
Thread Size	Drive Size	Available	Max. Head	Recommended Clearance Hole											
Thread Size	Drive Size	Lengths (L) ‡	Diameter (C)	Min. Diameter	Max. Diameter	Min. Depth	Max. Depth								
2-56 UNC-2A	#1	1/4" to 1"	0.172"	0.091"	0.950"	0.036"	0.054"								
4-40 UNC-2A	#1	1/4" to 1"	0.225"	0.125"	0.129"	0.050"	0.075"								
6-32 UNC-2A	#2	1/4" to 1"	0.279"	0.147"	0.152"	0.063"	0.094"								
8-32 UNC-2A	#2	1/4" to 1"	0.332"	0.173"	0.179"	0.063"	0.094"								
10-24 UNC-2A	#2	5/16" to 1"	0.385"	0.199"	0.204"	0.083"	0.125"								
10-32 UNF-2A	#2	5/16" to 1"	0.385"	0.199"	0.204"	0.063"	0.094"								
1/4-20 UNC-2A	#3	3/8" to 1-1/4"	0.507"	0.265"	0.269"	0.100"	0.150"								

STANDARD PAN HEAD with SLOTTED DRIVE – Type Code S										
Thread Size	Available	Max. Head	Max. Head	Rec	ommended C	learance Ho	ole			
Thread Size	Lengths (L) ‡	Diameter (C)	Height (D)	Min. Diameter	Max. Diameter	Min. Depth	Max. Depth			
2-56 UNC-2A	1/4" to 5/8"	0.168"	0.055"	0.091"	0.950"	0.036"	0.054"			
4-40 UNC-2A	1/4" to 1"	0.220"	0.069"	0.125"	0.129"	0.050"	0.075"			
6-32 UNC-2A	1/4" to 1"	0.271"	0.083"	0.147"	0.152"	0.063"	0.094"			
8-32 UNC-2A	1/4" to 1"	0.323"	0.097"	0.173"	0.179"	0.063"	0.094"			
10-32 UNF-2A	1/4" to 1"	0.374"	0.113"	0.199"	0.204"	0.063"	0.094"			
10-24 UNC-2A	1/4" to 1"	0.374"	0.113"	0.199"	0.204"	0.083"	0.125"			
1/4-20 UNC-2A	5/16" to 1-1/4"	0.493"	0.148"	0.265"	0.269"	0.100"	0.150"			
1/4-28 UNF-2A	5/16" to 1-1/4"	0.493"	0.148"	0.265"	0.269"	0.071"	0.107"			

METRIC PAN HEAD with SLOTTED DRIVE – Type Code SM											
Thread Size	Available	Max. Head	Max. Head	Rec	ommended C	earance Ho	le				
Thread Size	Lengths (L) ◊	Diameter (C)	Height (D)	Min. Diameter	Max. Diameter	Min. Depth	Max. Depth				
M2 x 0.40 6g	4mm to 12mm	4.24mm	1.37mm	2.31mm	2.41mm	0.80mm	1.20mm				
M2.5 x 0.45 6g	4mm to 12mm	5.56mm	1.73mm	2.67mm	2.84mm	0.90mm	1.35mm				
M3 x 0.50 6g	4mm to 40mm	6.22mm	1.90mm	3.55mm	3.65mm	1.00mm	1.50mm				
M4 x 0.70 6g	4mm to 40mm	8.17mm	2.43mm	4.39mm	4.54mm	1.40mm	2.10mm				
M5 x 0.80 6g	6mm to 40mm	9.70mm	3.05mm	5.56mm	5.66mm	1.60mm	2.40mm				
M6 x 1 6g	6mm to 50mm	12.49mm	3.73mm	6.73mm	6.83mm	2.00mm	3.00mm				
M8 x 1.25 6g	6mm to 50mm	15.62mm	4.52mm	8.45mm	8.55mm	2.50mm	3.75mm				

	See Figure 1										
STANDARD PAN HEAD with CROSS RECESS DRIVE (PHILLIPS) - Type Code R											
Thread Size	Drive Size	Available	Max. Head Diameter (C)	Max. Head Height (D)	Rec	ommended C	learance Ho	ole			
Thread Size	Drive Size	Lengths (L) ‡			Min. Diameter	Max. Diameter	Min. Depth	Max. Depth			
2-56 UNC-2A	#1	1/4" to 1"	0.181"	0.062"	0.091"	0.950"	0.036"	0.054"			
4-40 UNC-2A	#1	1/4" to 1"	0.238"	0.080"	0.125"	0.129"	0.050"	0.075"			
6-32 UNC-2A	#2	1/4" to 1"	0.294"	0.097"	0.147"	0.152"	0.063"	0.094"			
8-32 UNC-2A	#2	1/4" to 1"	0.347"	0.115"	0.173"	0.179"	0.063"	0.094"			
10-32 UNF-2A	#2	3/8" to 1"	0.403"	0.133"	0.199"	0.204"	0.063"	0.094"			
10-24 UNC-2A	#2	3/8" to 1"	0.403"	0.133"	0.199"	0.204"	0.083"	0.125"			
1/4-20 UNC-2A	#3	3/8" to 1-1/4"	0.517"	0.175"	0.265"	0.269"	0.100"	0.150"			
1/4-28 UNF-2A	#3	3/8" to 1-1/4"	0.517"	0.175"	0.265"	0.269"	0.071"	0.107"			

METRIC PAN HEAD with CROSS RECESS DRIVE (PHILLIPS) – Type Code RM												
Thread Size	Drive Size	Available	Max. Head	Max. Head	Recommended Clearance Hole							
Thread Size	Drive Size	Lengths (L) ◊	Diameter (C)	Height (D)	Min. Diameter	Max. Diameter	Min. Depth	Max. Depth				
M2 X 0.40 6g	#1	4mm to 12mm	4.24mm	1.60mm	2.31mm	2.41mm	0.80mm	1.20mm				
M2.5 X 0.45 6g	#1	4mm to 12mm	5.46mm	2.10mm	2.67mm	2.84mm	0.90mm	1.35mm				
M3 X 0.50 6g	#2	4mm to 40mm	6.70mm	2.40mm	3.55mm	3.65mm	1.00mm	1.50mm				
M4 X 0.70 6g	#2	4mm to 40mm	8.69mm	3.05mm	4.39mm	4.54mm	1.40mm	2.10mm				
M5 X 0.80 6g	#2 6mm to 40mm		9.90mm	3.70mm	5.56mm	5.66mm	1.60mm	2.40mm				
M6 X 1 6g	#3	6mm to 50mm	12.58mm	4.60mm	6.73mm	6.83mm	2.00mm	3.00mm				
+ Changeland ADMA Harrison		1 1 10001										

+ Standard APM Hexseal Flat Head Seelskrews have a 100° head angle.

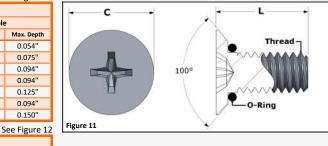
‡ Available in increments of 1/16" up to 5/8" length, and 1/8" from 5/8" length up. Tolerance for lengths up to 1" is +0 -1/32". Tolerance above 1" is +0 -1/16".
◊ Available in increments of 2mm. Tolerance for lengths up to 25mm is +0 -0.8mm. Tolerance above 25mm is +0 -1.6mm.

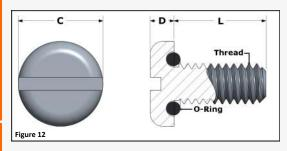
This catalog is a **partial** representation of APM Hexseal's many product lines.

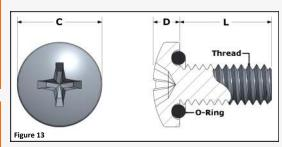
Please contact us directly for additional product options, as well as to request a Quote or place an Order.












Tamper-Resistant Drive Styles



Contact us for more information on these, and other, drive options.



CATALOG # HEX-SC-01 Rev. C

SEELBOLTS®

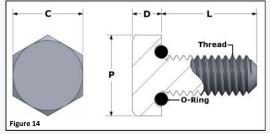
M6 X 1 6g

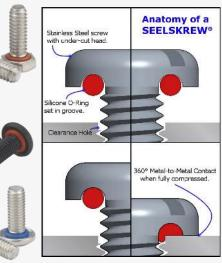
M8 X 1.25 6g

M10 X 1.5 6g

M12 X 1.75 6g

		STANDARD H	EXAGONAL HEAD B	OLT – Type (Code ST			
Thread Size	Min. Length	Distance Between	Distance Between	Max. Head	Rec	ommended C	learance Ho	le
Thread Size	Available (L)	Flats (C)	Points (P) 👗	Height (D)	Min. Diameter	Max. Diameter	Min. Depth	Max. Depth
1/4-28 UNF-2A	3/8"	0.440"	0.510"	0.163"	0.265"	0.269"	0.071"	0.107"
1/4-20 UNC-2A	3/8"	0.440"	0.510"	0.163"	0.265"	0.269"	0.100"	0.150"
5/16-24 UNF-2A	1/2"	0.502"	0.580"	0.211"	0.332"	0.336"	0.083"	0.125"
5/16-18 UNC-2A	3/8"	0.502"	0.580"	0.211"	0.332"	0.336"	0.111"	0.167"
3/8-24 UNF-2A	5/8"	0.565"	0.650"	0.243"	0.395"	0.399"	0.083"	0.125"
3/8-16 UNC-2A	1/2"	0.565"	0.650"	0.243"	0.395"	0.399"	0.125"	0.188"
1/2-20 UNF-2A	1/2"	0.752"	0.870"	0.323"	0.530"	0.534"	0.100"	0.150"
1/2-13 UNC-2A	3/4"	0.752"	0.870"	0.323"	0.530"	0.534"	0.154"	0.231"
		METRIC HEX	AGONAL HEAD BOLT	r – Type Coo	de STIVI			
Thread Size	Min. Length	Distance Between		Max. Head	Rec	ommended C	learance Ho	le
Thread Size	Available (I)	Flats (C)	Points (P)	Height (D)	Min Diamatan	May Diamator	Min Doubh	May Danth





For APM Hexseal® Standard SeeInuts®

Pressure Range: Up to 20,000 psig internal and external (subject to clearance

Resistant to: Splash, salt spray, sunlight, ozone, weather, fungus, dust, and most

APM Hexseal's UL and ULC Recognized Components conform to UL Standard 50. Contact us for a complete list of our Recognized Components and ratings.

Nut Material: Low Carbon Steel with Zinc-Chromate Plating +

Elastomer: Silicone conforms to A-A-59588, Class 3A, GR60, Red ◊ Temperature Range: -103° F to +400° F (-75° C to +204° C)

Threads: Imperial --- Class 2B ‡; Metric --- Class 6H

♦ Alternative elastomers are available by special order. A dual IP code rating indicates that both ratings apply.

20mm M16 X 2 6g 20mm 24mm The "Distance Between Points" values are for reference only

8mm

12mm

12mm

10mm

13mm

17mm

19mm

APM Hexseal's High-Pressure Self-Sealing Nuts

11.28mm

14.69mm

19.25mm

21.50mm

27.23mm

APM Hexseal's SeeInuts® are made from high quality rubber, molded into a specially shaped cavity in the nut itself. With threads molded directly into the rubber, these self-sealing nuts form a positive seal along the threaded section of the Seelnut, as well as with the contact surface, removing the need for gaskets, sealing compounds or extra surface preparation. SeeInuts install just like conventional nuts, and are designed for use with ordinary screws, bolts and studs, making them a quick and easy sealing option for all sorts of applications, especially where there is a need to withstand high internal or external pressures. Seelnuts are also reusable, meaning that they can be easily removed and reapplied, reestablishing the same reliable seal when torqued. Our Seelnuts are available in all standard thread sizes as well as a variety of different elastomers to suit your application needs. For applications where excessive vibration is an issue, SeeInuts can be supplied with self-locking pellets. MATERIAL SPECIFICATIONS

6.73mm

8.45mm

10.53mm

12.79mm

17.52mm

6.83mm

8.55mm

10.64mm

12.9mm

17.63mm

4.15mm

5.65mm

7.18mm

8.18mm

10.18mm

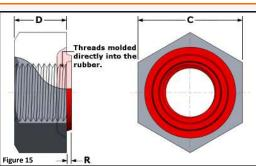
SEELINUIS					See Figure 15
	Height of	STANDARD NUTS	– Type Code AJ	JAM NUTS – Type	e Code AJ MC
Thread Size	Sealing Rib (R)	Distance Between Flats (C)	Max. Head Height (D)	Distance Between Flats (C)	Max. Head Height (D)
6-32 UNC-2B	1/64"	5/16"	9/64"	1/2"	7/32"
8-32 UNC-2B	1/64"	3/8"	5/32"	1/2"	7/32"
10-24 UNC-2B	1/64"	3/8"	5/32"	1/2"	7/32"
10-32 UNF-2B	1/64"	3/8"	5/32"	1/2"	7/32"
1/4-20 UNC-2B	1/64"	7/16"	7/32"	5/8"	7/32"
1/4-28 UNF-2B	1/64"	7/16"	7/32"	5/8"	7/32"
5/16-18 UNC-2B	1/64"	1/2"	17/64"	5/8"	7/32"
5/16-24 UNF-2B •	1/64"	1/2"	17/64"	5/8"	7/32"
3/8-16 UNC-2B	1/64"	9/16"	21/64"	5/8"	7/32"
3/8-24 UNF-2B	1/64"	9/16"	21/64"	5/8"	7/32"
7/16-20 UNF-2B	1/32"	11/16"	3/8"	N/A	N/A
1/2-13 UNC-2B	1/32"	3/4"	27/64"	3/4"	7/32"
1/2-20 UNF-2B	1/32"	3/4"	27/64"	3/4"	7/32"
5/8-18 UNF-2B	1/32"	15/16"	35/64"	N/A	N/A

The Jam Nut material used for this thread size is Low Carbon Steel with Zinc-Chromate plating

N	METRIC NUTS 🛨 – Type Code AJ									
Thread Size	Height of Sealing Rib (R)	Distance Between Flats (C)	Max. Head Height (D)							
M3 x 0.5 6H	0.2mm	5.5mm	2.2mm							
M4 x 0.7 6H	0.3mm	7.0mm	3.0mm							
M5 x 0.8 6H	0.4mm	8.0mm	3.8mm							
M6 x 1 6H	0.5mm	10.0mm	4.8mm							
M8 x 1.25 6H	0.6mm	13.0mm	6.3mm							
M10 x 1.5 6H	0.6mm	17.0mm	7.8mm							
M12 x 1.75 6H	0.8mm	19.0mm	9.3mm							
M14 x 2 6H	1.0mm	22.0mm	10.8mm							

★ APM Hexseal's standard material for metric nuts is Stainless-Steel.





Ordering Instructions for Products with Type Codes – Seelskrews®, Seelbolts® & Seelnuts®

The following information is required in order for our Sales Team to process any kind of Purchase Order or Request for Quote:

- (1) Indicate the desired Type Code (Type Codes are short series' of letters that can be found in corresponding parts tables)
- (2) Specify the desired Thread Size as listed in the parts table
- (3) Specify the Length, if applicable

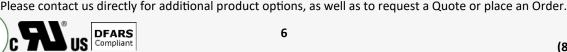
RóHS

(4) Specify the desired O-Ring Material, if applicable (Please see Elastomer Options for APM Hexseal® O-Rings on page 7)

Any additions, such as alternate materials, finish options and locking features, should be discussed with a Sales Associate at the time of order.

This catalog is a **partial** representation of APM Hexseal's many product lines.

6





(800) 498-9034 www.apmhexseal.com

See Figure 14

2.00mm 3.00mm

3.00mm 4.50mm

3.75mm

5.25mm

6.00mm

2.50mm

3.50mm

4.00mm

hole dimensions).

acids and lubricating oils. Shelf Life: Excess of 25 years. Enclosure Protection: IEC IP66 / IP68 • + Standard Jam Nut material is Brass with Nickel Plating.

Standard for stock nuts.

APM Hexseal Air-Tight Sealing Washers

APM Hexseal's Seeloc® Washers consist of molded silicone rubber bonded to specially formed stainless steel washers. Designed to be used in conjunction with conventional screws, bolts or studs, Seeloc Washers are a simple sealing solution that is ideal for all sorts of applications, especially where spray, vapors or wash-downs are present, or where there is concern of contamination from dust, oils or salt build-up. The silicone contact surface features a continuous ridge which, upon compression, creates a 360° sealing barrier around the periphery of the washer face. The silicone rubber also forms a seal under the head of the associated fastener and makes full vertical contact with the threads/shank, making for a complete, high-pressure seal unlike any other. Seeloc Washers can be used over conventional mounting holes, extra-large holes, or even oddly shaped adjustment slots. Their reusability make them perfect for applications that might require periodic maintenance or adjustments.

MATERIAL SPECIFICATIONS For APM Hexseal® Standard Seeloc® Washers
Washer Material: 18/8 Stainless Steel
Elastomer: Silicone + conforms to A-A-59588, Class 3A, GR50, Green ‡
Temperature Range: -103° F to +400° F (-75° C to +204° C)
Pressure Range: Up to 100 psig internal and external.
Resistant to: Splash, salt spray, sunlight, ozone, weather, fungus, dust, and most acids and lubri-
cating oils.
Shelf Life: Excess of 25 years.
Enclosure Protection: IEC IP66 / IP68 ◊

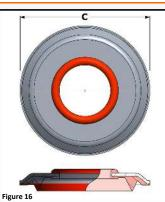
⁺ Alternative materials are available. Consult Elastomer Options table below.

\$ Standard color for Metric Seeloc Washers is red. Alternative colors are available by special order.
 \$ A dual IP code rating indicates that both ratings apply.

APM Hexseal's UL and ULC Recognized Components conform to UL Standard 50. Contact us for a complete list of our Recognized Components and ratings.

Can't find the fastener you need?





If we do not already have what you are looking for, we can MAKE IT! Contact us for more information.

APM Hexseal's Available Elastomers

Cautionary Note: These tables are to be used as a guide ONLY. The information provided does not take into account the possible variations that can, and do, exist from one application to another, and thus cannot be relied upon as definite. APM Hexseal strongly recommends that the material you select be rigorously tested in the actual application in order to independently verify that the material is well suited for your particular installation or use.

	KEY
Α	→ Recommended
в	→ Fair / Satisfactory
с	ightarrow Acceptable / Poor
υ	→ Unsatisfactory

Elastomer Options for APM Hexseal® Sealing Boots, Bushings, Seelnuts® & Seeloc® Washers

Compound	Material	Relevant	Service	Service		RESISTANCE				TYPICAL PROPERTIES			
Letter & Code	Name	Specifications	Temp. in °F	Temp. in °C	Ozone	Chemicals	Petroleum Oil	Soap Solutions	Tensile PSI	Elongation %	Abrasion Resistance	Compression Set	
S 2701	Silicone	A-A-59588, Class 3A, GR30, GR50, GR60 🔺	-103° to +400°	-75° to +204°	А	В	U	А	500-1800	100-800	А	А	
L 2615	FluoroSilicone	MIL-DTL-25988 (B), Type 2, Class 1, GR60	-70° to +392°	-57° to +200°	А	В	А	А	600-1400	100-700	С	А	
N 4601	Buna N (Nitrile)	ASTM D2000 60 Durometer	-22° to +212°	-30° to +100°	С	С	А	А	1500-3000	400-600	А	В	
E 3601	Neoprene	ASTM D2000 60 Durometer	-40° to +257°	-40° to +121°	В	С	В	А	1500-4000	100-700	В	С	
F 7601	EPDM (Ethylene Propylene)	ASTM D2000 70 Durometer	-60° to +300°	-51° to +149°	А	U	U	А	1400-1600	500-600	В	А	

ous durometer and color options available. Please contact us for more information.

Elastomer Options for APM Hexseal® O-Rings

Compound	Material	Relevant	Service Temp. in °F	Service		RESIST	TANCE		TYPICAL PROPERTIES			
Letter & Code	Name	Specifications		Temp. in °C	Ozone	Chemicals	Petroleum Oil	Soap Solutions	Tensile PSI	Elongation %	Abrasion Resistance	Compression Set
S 2701	Silicone	A-A-59588, Class 2, GR60 or GR70	-80° to +425°	-62° to +219°	А	В	U	А	500-1800	100-800	А	А
L 2615	Fluoro-Silicone	MIL-DTL-25988C, Type 1, Class 1, GR60 or GR70	-70° to +392°	-57° to +200°	А	В	А	А	600-1400	100-700	В	А
V 5701	Viton® A ◆	ASTM D2000 75 Durometer	-15° to +400°	-26° to +205°	А	А	А	А	2000-2200	300-400	С	В
N 4601	Buna N (Nitrile)	ASTM D2000 70 Durometer	-30° to +250°	-34° to +121°	С	С	А	А	1500-3000	400-600	А	В
E 3601	Neoprene	ASTM D2000 70 Durometer	-35° to +225°	-37° to +107°	В	С	В	А	1500-4000	100-700	В	С
F 7601	EPDM (Ethylene Propylene)	ASTM D2000 70 Durometer	-70° to +250°	-57° to +121°	А	U	U	А	1400-1600	500-600	В	А

• Viton[®] is a registered trademark of DuPont Performance Elastomers.

This catalog is a **partial** representation of APM Hexseal's many product lines. Please contact us directly for additional product options, as well as to request a Quote or place an Order.



STANDARD	See Figure 16		
APM Hexseal Part #	Compatible Thread Size	Outer Diameter (C)	Max. Mounting Hole Diameter
75601	#6	1/2" (0.550")	1/4" (6.35mm)
75801	#8	1/2" (0.550")	1/4" (6.35mm)
75101	#10	1/2" (0.550")	1/4" (6.35mm)
75602	#6	1"	3/8" (9.53mm)
75802	#8	1"	3/8" (9.53mm)
75102	#10	1"	3/8" (9.53mm)
75082	1/4"	1"	3/8" (9.53mm)
75107	5/16"	1"	1/2" (12.70mm)
75122	3/8"	1"	5/8" (15.87mm)
75142	7/16"	1"	5/8" (15.87mm)
75162	1/2"	1"	5/8" (15.87mm)
75603	#6	1-1/2"	5/8" (15.87mm)
75803	#8	1-1/2"	5/8" (15.87mm)
75103	#10	1-1/2"	5/8" (15.87mm)
75083	1/4"	1-1/2"	5/8" (15.87mm)
75108	5/16"	1-1/2"	5/8" (15.87mm)
75123	3/8"	1-1/2"	3/4" (19.05mm)
75143	7/16"	1-1/2"	3/4" (19.05mm)
75163	1/2"	1-1/2"	3/4" (19.05mm)

METRIC SEELOC® WASHERS

	See light it		
APM Hexseal Part #	Compatible Thread Size	Outer Diameter (C)	Max. Mounting Hole Diameter
75031	M3	14.0mm	6.35mm
75041	M4	14.0mm	6.35mm
75051	M5	14.0mm	6.35mm
75032	M3	25.4mm	9.53mm
75042	M4	25.4mm	9.53mm
75052	M5	25.4mm	9.53mm
75062	M6	25.4mm	12.70mm
75312	M8	25.4mm	12.70mm
75392	M10	25.4mm	15.87mm
75472	M12	25.4mm	15.87mm



See Figure 16

Suitability of APM Hexseal® Products to Customer Application

The information contained in APM Hexseal literature, website, drawings, etc., is offered in good faith and is believed to be accurate. Since APM Hexseal cannot foresee or control the varied conditions under which this information and/or APM Hexseal products may be used, APM Hexseal does not guarantee the applicability of this information, or the suitability of APM Hexseal products. Customers are expected to perform their own evaluation to determine the suitability of APM Hexseal products for their specific purposes and applications.

ALL NEW PRODUCTS FROM APM HEXSEAL®

SNAPSEEL® BOOT for PUSHBUTTON SWITCHES

Compatible with Cole Hersee Momentary Switches

Part # 1211/71 12 Kit

Kit includes Snapseel[®] boot and 5/8-32 UN-2B shouldered mounting nut.

HEAVY DUTY SEELOC® WASHERS

Capable of withstanding at LEAST 50% higher torque values than our original Seeloc[®] Washers.

Part # Series **75XXX HD** Currently available in 1/2" and 1" Outer Diameter sizes.

Contact us for size options and availability.





ISO 9001:2015 Registered

